

Modular Cooking Range Line thermaline 80 - Freestanding Electric AquaCooker+, 1/1GN, 1 Side with Backsplash, H=700

ITEM #	
MODEL #	
NAME #	
SIS #	
AIA #	



588441 (MABDEBDDAO)

Electric AquaCooker+, oneside operated with backsplash, 1/1 GN

# **Short Form Specification**

## Item No.

Unit constructed according to DIN 18860 2 with 20 mm drop nose top and 70 mm recessed plinth. Internal frame for heavy duty sturdiness in stainless steel. 2 mm top in 1.4301 (AISI 304). Flat surface construction, easily cleanable. THERMODUL connection system enables seamless worktop when units are connected and avoids soil penetrating. Multi-purpose cooking appliance combining low temperature cooking (sous-vide) and pasta cooker functions, it can also be used as a bain marie. Water basin in 1.4435 (AISI 316L) stainless steel, seamlessly welded into the top of the appliance. Automatic twospeed constant water level re-fill for smooth overnight cooking. Precise water temperature control to grant stability during low temperature cooking cycles. Compressed warm up time thanks the powerful heating elements. Safety systems and automatic low-water level shut-off protect against overheating. All-round basin raised edges to protect against soil infiltration. Standby function saves energy and guickly recovers maximum power. Metal knobs and handles with embedded hygienic silicon "soft" grip enable easier handling and cleaning

IPX5 water resistance certification.

Configuration: Freestanding, one-side operated with backsplash

#### **Main Features**

- Multi-purpose cooking appliance combining low temperature cooking (sous-vide) and pasta cooker functions, it can also be used as a bain marie. Precise electronic temperature control.
- Large visible digital display manufactured in tempered glass to resist heat and chemicals, showing temperatures or power settings. The display also shows on/off status of the appliance and on/off status of the heating elements.
- Metal knobs with embedded hygienic silicon "soft" grip for easier handling and cleaning. The special design of the controls prevent infiltration of liquids or soil into vital components.
- THERMODUL connection system creates a seamless work top when units are connected to each other thus avoiding soil penetrating vital components and facilitating the removal of units in case of replacement or service.
- Easy to clean basin with rounded corners.
- Raised edge all around the well to protect from infiltration of dirt from worktop.
- Filling water level is plate-marked on the side of the well.
- Automatic two-speed water refill regulated by water level sensor at maxim or minimum volume.
- Constant water level refill.
- Automatic low-water level shut-off: no accidental over-heating.
- Water temperature controlled by electronic sensor and can be selected as either temperature or power levels.
- Safety systems protect against overtemperature and can be manually reset.

### Construction

- 2 mm top in 1.4301 (AISI 304).
- Unit constructed according to DIN 18860\_2 with 20 mm drop nose top and 70 mm recessed plinth.
- Flat surface construction with minimal hidden areas to easily clean all surfaces
- Water basin in 1.4435 (AISI 316L) stainless steel is seamlessly welded into the top of the appliance.
- Internal frame for heavy duty sturdiness in stainless steel.
- IPX5 water resistance certification.

#### Sustainability



 Standby function for energy saving and fast recovery of maximum power.





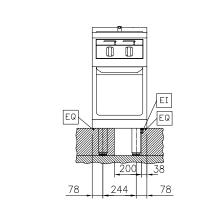


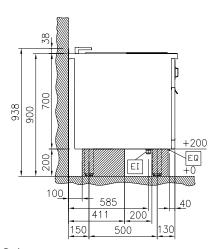
# Modular Cooking Range Line thermaline 80 - Freestanding Electric AquaCooker+, 1/1GN, 1 Side with Backsplash, H=700

Optional Accessories  Connecting rail kit for appliances with backsplash, 800mm  Portioning shelf, 400mm width	PNC 912497 PNC 912522	<u> </u>	• Stainless steel dividing panel, 800x700mm, (it should only be used between Electrolux Professional thermaline Modular 80 and thermaline C80)	PNC 913668	
<ul> <li>Portioning shelf, 400mm width</li> <li>Folding shelf, 300x800mm</li> <li>Folding shelf, 400x800mm</li> <li>Fixed side shelf, 200x800mm</li> <li>Fixed side shelf, 300x800mm</li> <li>Fixed side shelf, 400x800mm</li> <li>Stainless steel front kicking strip, 400mm width</li> </ul>	PNC 912552 PNC 912577 PNC 912578 PNC 912583 PNC 912584 PNC 912585 PNC 912630		<ul> <li>False bottom for Aquacooker 1/1GN</li> <li>Stainless steel side panel, 800x700mm, flush-fitting (it should only be used against the wall, against a niche and in between Electrolux Professional thermaline and ProThermetic appliances and external appliances - provided that these have at least the same dimensions)</li> </ul>	PNC 913680 PNC 913684	
<ul> <li>Stainless steel side kicking strip left and right, against the wall, 800mm width</li> </ul>	PNC 912658				
<ul> <li>Stainless steel side kicking strip left and right, back-to-back, 1610mm width</li> </ul>	PNC 912661				
<ul> <li>Stainless steel plinth, against wall, 400mm width</li> </ul>	PNC 912840				
<ul> <li>Connecting rail kit for appliances with backsplash: modular 80 (on the left), ProThermetic tilting (on the right), ProThermetic stationary (on the left) to ProThermetic tilting (on the right)</li> </ul>	PNC 912977				
<ul> <li>Connecting rail kit for appliances with backsplash: modular 80 (on the right), ProThermetic tilting (on the left), ProThermetic stationary (on the right) to ProThermetic tilting (on the left)</li> </ul>	PNC 912978				
<ul> <li>Back panel, 400x700mm, for units with backsplash</li> </ul>	PNC 913009				
• 2 half size baskets for aquacooker 1/1 GN	PNC 913037				
<ul> <li>Stainless steel panel, 800x700mm, against wall, left side</li> </ul>	PNC 913093				
<ul> <li>Stainless steel panel, 800x700m, against the wall, right side</li> </ul>	PNC 913097				
<ul> <li>Endrail kit, flush-fitting, with backsplash, left</li> </ul>	PNC 913113				
Endrail kit, flush-fitting, with backsplash, right	PNC 913114				
<ul> <li>Lid for aquacooker 1/1 GN and bain marie 1/1 GN</li> </ul>	PNC 913139				
<ul> <li>Endrail kit (12.5mm) for thermaline 80 units with backsplash, left</li> </ul>	PNC 913204				
<ul> <li>Endrail kit (12.5mm) for thermaline 80 units with backsplash, right</li> </ul>	PNC 913205				
U-clamping rail for back-to-back installations with backsplash	PNC 913226				
<ul> <li>Insert profile D=800mm</li> </ul>	PNC 913230				
<ul> <li>Energy optimizer kit 14A - factory fitted</li> </ul>	PNC 913244				
<ul> <li>Side reinforced panel only in combination with side shelf, for against the wall installations, left</li> </ul>	PNC 913263				
<ul> <li>Side reinforced panel only in combination with side shelf, for against the wall installations, right</li> </ul>	PNC 913265				
• Filter W=400mm	PNC 913663				



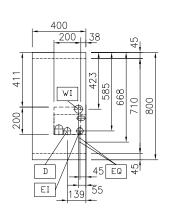






Drain ΕI Electrical inlet (power) EQ Equipotential screw

Water inlet



#### Electric

Front

Side

Top

Supply voltage:

588441 (MABDEBDDAO) 400 V/3N ph/50/60 Hz

Total Watts: 7.5 kW

Water:

Incoming Cold/hot Water line

size: 3/4" Drain line size:

**Key Information:** 

On Base; One-Side

309 mm

205 mm

512 mm

Configuration: Operated

Number of wells:

Usable well dimensions

(width):

Usable well dimensions

(height):

Usable well dimensions

(depth):

Well capacity: 5 It MIN; 21 It MAX

40 °C MIN; 90 °C MAX Thermostat Range: External dimensions, Width: 400 mm

External dimensions, Depth: 800 mm External dimensions, Height: 700 mm Net weight: 63 kg

Sustainability

Current consumption: 10.8 Amps

